Blue Titanium		

Investor Report South Africa

Programme Information		
Reporting Period Programme Inception Date Restructure Date Programme Commercial Paper Rating Maximum Programme Size Programme Administrator Type of Conduit Contact Person Telephone Number E-mail		31 October 2017 Jul-02 Aug-14 A1+ (ZA)(sf) by Global Credit Ratings Co. R10,000,000,000 The Standard Bank of South Africa Ltd (SBSA) Hybrid Multiseller Mike Brunke 0117218101 mike.brunke@standardbank.co.za
Liability Data		
CP Outstanding Longest Maturity Date Shortest Maturity Date		R 1 961 000 000 22-Jan-18 08-Nov-17
Liquidity Facility		
Liquidity facility available Provider Credit rating of provider Facility Amount drawn under liquidity facility		Yes SBSA P-1.za by Moodys Investor Services A14(ZA) by Global Credit Ratings Co. R 1 961 000 000 Nii
Credit Enhancement		
Programme wide credit enhancement (PWCE) available Provider Credit rating of provider		Yes SBSA P-1.za by Moodys Investor Services A1+(ZA) by Global Credit Ratings Co.
Programme Wide Credit Enhancement Facility (PWCE)		,
Maximum permissible limit	R 392 200 000	20% of all Participating Assets
PWCE Limit - higher of:	R 452 991 000	
a) GCR Matrix coverage approach	RO	The minimum credit rating accorded to any of the Participating Assets is equivalent to 'AA(ZA)', thus no PWCE is required in terms of the matrix coverage approach
b) Portfolio Credit Model (PCM)	R 452 991 000	23.1% of Participating Assets, calculated utilising a model to simulate the default behaviour of the asset portfolio
Subject to PWCE floor	R 294 150 000	15% of all Participating Assets
PWCE committed and not drawn under the facility	R 392 200 000	No amounts have been drawn to date.
Amount Proportional to CP	20.0%	

The increase in the PWCE is due Fitch's downgrade of Transnet Soc Limited from BBB- to BB+.

Disclaimer: Whilst all care has been taken by Standard Bank Limited, Reg. No. 1962/00073806 ("the Bank") in the preparation of the opinions and forecasts and provision of the information contained in this report, the Bank does not make any representations or give any warranties as to their correctness, accuracy or completeness, nor does the Bank assume liability for any losses arising from errors or omissions in the opinions, forecasts or information irrespective of whether such any negligence by the Bank, its affiliates or any officers or employees of the Bank, and whether such assessed direct, indirect or consequential.

Blue Titanium Conduit Limited (BTC)	Investor Report South Africa	
Hedge		
Provider		SBSA
Credit rating of provider Type Exposure to conduit		P-1.za by Moodys Investor Services A1+(ZA) by Global Credit Ratings Co. Interest Rate R 0
Conduit Overview		
Number of Sellers Aggregate Invested Amount Outstanding ABCP – face value	Issuer:	5 R 1 969 432 661 R 1 961 000 000
Top 5 largest transactions (% of invested amount)	Mercedes Benz South Africa Limited SuperDrive Investments (RF) Limited Transnet Soc Limited Growthpoint Properties Ltd Blue Granite 1 (RF) Limited	38.08% 23.51% 23.10% 15.23% 0.07%
Program Wind Down Event		No

Transaction Information (bonds and loans)

Asset Reconciliation

DATE		ISSUER NAME	STOCK CODE		NOMINAL
30/09/2017	Opening Balance			R	1 969 432 661
31/10/2017	Closing Balance			R	1 969 432 661

Disclaimer: Whilst all care has been taken by Standard Bank Limited, Reg, No. 1962/00738/06 ("the Bank") in the preparation of the opinions, forecasts and provision of the information contained in this report, the Bank does not make any representations or give any warrantiles as to their correctness, accuracy or completeness, nor does the Bank assume liability for any losses arising from errors or omissions in the opinions, forecasts or information irrespective of whether there has been any negligence by the Bank, its affiliates or any officers or employees of the Bank, and whether such losses be direct, indirect or consequential.

Blue Titanium Conduit Limited (BTC)

Investor Report South Africa

STOCK CODE	EXPECTED MATURITY DATE	FINAL LEGAL MATURITY DATE	ISSUER NAME	ASSET RATING (National Scale)*	RATING AGENCY	NOMINAL	PERCENTAGE OF POOL	COUPON / INTEREST RATE	INDUSTRY
BG1B2U	21/02/2019		Blue Granite 1 (RF) Limited	Aaa.za	Moodys	R1 432 661	0.07%		Residential Mortgages
MBSA 1	28/09/2018		Mercedes Benz South Africa Limited	Aaa.za	Moodys	R600 000 000	30.47%	134	Automobiles
MBSA 2	13/02/2020	13/02/2020	Mercedes Benz South Africa Limited	Aaa.za	Moodys	R150 000 000	7.62%	140	Automobiles
TRANS	21/08/2024	21/08/2024	Transnet Soc Limited	Aa1.za	Moodys	R455 000 000	23.10%	215	Transport & Logistics
GP	28/02/2019	28/02/2019	Growthpoint Properties Ltd	Aaa.za	Moodys	R300 000 000	15.23%	145	Real Estate
SPDA6	21/08/2019	21/08/2024	SuperDrive Investments (RF) Limited	Aaa.za	Moodys	R151 000 000	7.67%	145	Automobiles
SPDA8	21/08/2021	21/08/2026	SuperDrive Investments (RF) Limited	Aaa.za	Moodys	R200 000 000	10.16%	185	Automobiles
SPDA10	21/08/2021	21/08/2026	SuperDrive Investments (RF) Limited	Aaa.za	Moodys	R112 000 000	5.69%	179	Automobiles
-					Total	R1 969 432 661			-

*Current Rating.

All assets are originated in South Africa.

No repurchases or substitutions where made resulting from a breach of warranty/representation

Bavarian Sky - Current participation ZAR 600,000,000

Facility Amount: ZAR 2,000,000,000

Obligor: Bavarian Sky South Africa (RF) (Proprietary) Limited

Facility Type: Revolving, senior, limited recourse asset backed loan

Collateral: ZAR 2,580,000,000 auto loans originated by BMWFS meeting certain eligibility criteria (22.5% first loss credit enhancement)

Reserve Fund: ZAR 51,612,903

Servicer/Administrator: BMWFS will service the loans and Maitland Outsourcing will administer the SPV

Initial Tenor: 36 months (initial 12 months are revolving)

Renewal Date: 21-Nov-17

Repayment Profile: Amortising over an estimated 24 months if not renewed

Interest Margin: 1.55%

Rating: Credit assessment by GCR to be consistent with A1+.za

Performance Status: Fully performing

Key Collateral Statistics:

- Arrears 9-Day and above 1.42%
- Used vehicles 41.97%
- Non-8 WM/Mini vehicle 9.56.44%
- Top region – Gauteng 58.44%
- Balloon loans 60.91%
- Weighted average Balloon 27.34%

Asset Data

Weighted average time to maturity in years Average time to maturity in years

Maximum legal maturity

Maximum scheduled maturity

Weighted average coupon rate

5.02 5.22 21/11/2032 21/08/2024 163.40

Permitted Investment

F1+

Nil Nil

Transaction Information (Receivables

N/A

Disclaimer Whilst all care has been taken by Standard Bank Limited, Reg. No. 1982/00073408 ("the Bank") in the preparation of her bank does not make any representations or give any warranties as to their correctness, accuracy or completeness, nor does the Bank assume liability for any losses arising from errors or omissions in the opinions, forecasts or information contained in this report, the Bank does not make any representations or give any replicance by the Bank as a final facility or any losses arising from errors or omissions in the opinions, forecasts and provision of the information contained in this report, the Bank and representations or give any verticence reconsistant and the provision of the information contained in this report, the Bank does not make any representations or give any representation or give any representation

Blue Titanium Conduit Limited (BTC)

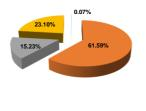
Investor Report South Africa

Date			Oct-17
	Y/N	Description	Comment
Enforcement Event	l n	N/A	N/A
Programme Termination Event CP Stop Purchase Test	l n	N/A	N/A
CP Stop Purchase Test	l n	N/A	N/A
Liquidity Event of Default	l n	N/A	N/A
PWCE Draw	l n	N/A	N/A
Pool Concentration Limit Breach	N	N/A	N/A

Industry Distribution

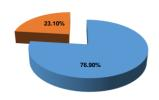
Asset Type	Percentage
Automotives	61.59%
Residential Mortgages	0.07%
Residential Mortgages Real Estate	15.23% 23.10%
Transport & Logistics	23.10%

Distribution by Asset Type



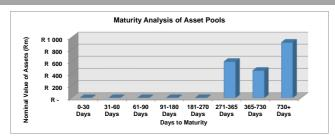
■ Residential Mortgages ■ Automobiles ■ Real Estate ■ Transport

Distribution by Asset Rating



■ Aaa.za ■ Aa1.za

Maturity Analysis



Maturity Analysis Notes R 1 000 R 800 R 600 R 400 R 200 61-90 91-180 181-270 271-365 365-730 730+ 0-30 31-60 Days Days Days Days Days Days Days Days to Maturity

Please note that all Notes issued in terms of the 2002 Information Memorandum have been redeemed in full and all Notes currently in issue are subject to the terms and condition of the ZAR10,000,000,000 Asset Backed Multi-Seller Note Programme executed on 29 August 2014.

Disclaimer: Whilst all care has been taken by Standard Bank Limited, Reg. No. 1962/000738/06 ("the Bank") in the preparation of the opinions and forecasts and provision of the information contained in this report, the Bank does not make any representations or give any warranties as to their correctness, accuracy or completeness, nor does the Bank assume liability for any losses arising from errors or omissions in the opinions, forecasts or information irrespective of whether there has been any negligence by the Bank, its affiliates or any officers or employees of the Bank, and whether such bases be direct, indirect or consequential.

Blue Titanium Conduit Limited (BTC) Investor Report South Africa Credit rating of provider Type and purpose of facility Allocation of funds Oct-17 Please include a detailed table showing the flow of funds for the reporting period, in accordance with the priority of payments. Interest received -13 935 660 Interest Paid Net Interest -13 935 660 Transaction / Programme Events Please include a list of all trigger events, the trigger event test, test amount, current All assets are fully N/A - Standard default of events level and if a breach has occurred. Please also include any portfolio covenants, early amortisation events, payment suspension events, programme wind down events, etc. Other information If information on the following is available, please include this in the report: cash All assets are fully N/A - Standard default of events reserves, loss analysis, default analysis, arrears breakdown, changes in the asset pool and any other information that would be considered relevant to an investor.

Discriamer: Whilst all care has been taken by Standard Bank Limited, Reg, No. 1962/000738/06 (The Bank) in the preparation of the opinions, forecasts or information contained in this report, the Bank does not make any representations or give any warranties as to their correctness, accuracy or completeness, nor does the Bank assume liability for any losses arising from errors or omissions in the opinions, forecasts or information irrespective of whether there has been any negligence by the Bank, its affiliates or any officers or employees of the Bank, and whether such losses be direct, indirect or consequential.